Application Of System Information & Android Based Smart Display In Jewelery Stores

Christianto Gunadi¹, Albertus Dwiyoga Widiantoro², Erdhi Widyarto Nugroho³ ^{1,2,3}Departmen of Information System, Soegijapranata Catholic University ^{1,2,3}Jl. Pawiyatan Luhur Sel. IV No.1, Bendan Duwur, Kota Semarang, Jawa Tengah 50234 ¹ christianto.dev@gmail.com ²yoga@unika.ac.id

³erdhi@unika.ac.id

Abstract— In general, medium-sized retail stores have started implementing information systems to optimize their business processes, even though the information system used is relatively simple. This is not the case with precious metal retail stores or often called jewelry stores. They are currently still using manual processes.

Keywords— jewelry stores, medium-sized, retail stores, information system, optimized

I. INTRODUCTION

Nowadays, the use of information systems is common in retail stores. A combination of IT (Information Technology) and business activities to support business and management activities. Users can get many benefits. Especially in reporting, the data stored in the report creation system can be made quickly. Information systems are also useful for tracking the availability of an item or item details.

Unfortunately, not all retail store sectors apply this technology. This research focuses on the retail jewelry store sector, where the business process is still fairly traditional. To find out the price & details of jewelry desired by prospective buyers, shop staff must open the books in the staff room, thus leaving prospective buyers waiting for a long time. This waiting process can influence the decision to buy jewelry or not.

With this, the research focuses on developing an application to help the process of checking prices quickly using RFID and also displaying jewelry details quickly..

II. LITERATURE REVIEW

A. Definition of RFID

RFID (Radio Frequency Identification) is a radio wave-based information exchange technology. To store information, RFID has a label (tag). And the label reader is called a Overall, reader. RFID consists of 2 components, namely [1]: 1. Passive RFID system: passive components do not emit radio waves & do not require a power source. In the form of paper labels, stickers, or cards of a certain size, therefore the name of the label (tag) is given. Each label (tag) has a chip capable of storing information. 2. Active RFID system: Active components require electric power to operate the antenna which will shoot electromagnetic waves that will be received by the label (tag). Labels send back information in the form of device serial number on the chip through the reflection of electromagnetic waves [2]. Early development of RFID was used as a substitute for a key to open doors and was patented by Mario W. Cardullo on 23 - January - 1973. In early 2000 many companies implemented RFID in their supply chain systems. The application of this system is very helpful for companies to monitor containers to be stored and distributed. Now, RFID can be applied to many aspects of life, from electronic keys to e-money card-based payments [3].

B. Android

Android is an open-source operating system based on Linux for smart devices developed by Google. Android provides an open platform for application developers to release applications on a platform that has been provided. In general, Android is used for smartphones, tablet computers, and other smart devices [4].

C. Websites

The website is a collection of web pages (web pages). Whereas a web page is what you see on the screen when you type a web address, click a link, or put a query in a search engine. Each web page can contain information, which can include text, color, graphics, animation, and sound [5].

D. XAMPP

XAMMP is a web server with GNU (General Public License). The term XAMPP stands for X (x- operating system), Apache, MySQL, PHP, and Perl. The main function of XAMPP is used as a server that runs on a local computer (localhost) using the Apache module. Web server is used if we want to display/use a dynamic website [6].

E. HTML5

HTML (Hypertext Markup Language) is a markup language used to display a website. HTML 5 is an advanced version of HTML 4.01 & XHTML. One of the advantages of HTML 5 is that there is no need for additional programs (plugins) to carry out dynamic interactions on a website, for example playing videos, running animations, etc. [7].

F. CSS

To set an appearance on a website that uses HTML, CSS (Cascading Style Sheet) is required. CSS can be written in HTML tags, or add id & class properties to HTML tags. CSS is useful for separating content, layout, and design [8].

G. PHP

PHP: Hypertext Preprocessor is a scripting language (scripting language). PHP can be used for free under the PHP License. PHP is widely used in dynamic modern website development. The advantages of PHP are in ease and good compatibility. PHP can run on various - various, OS (Operating System), web server and supports several databases. PHP can be another choice from other programming languages such as Ruby, ASP.NET, Scala, and others [9].

H. MySQL

MySQL is an RDBMS (Relational Database Management System) program with an open-source GPLv2 license which has multithreaded capabilities that can handle multiple requests on a large and large scale. MySQL operation is based on SQL queries. The data in the MySQL database is stored in tables consisting of related data sets, columns, and rows [10].

I. SQlite

SQLite is an RDBMS (Relational Database Management System) program that is relatively small in size and has a small library of code compared to MySQL. SQLite is serverless which means it does not require a separate server system to run it [11].

J. Python

Python is a scripting language designed by Guido Van Rossum in 1991. The ease of using python is an option for working on small projects or learning programming languages for beginners. Until now Python was developed by PSF (Python Software Foundation) [12].

III. RESEARCH METHODOLOGY

The method used to create applications and information systems used the waterfall method. The process starts with the Analysis, design, code generation, testing, and support stages [13].

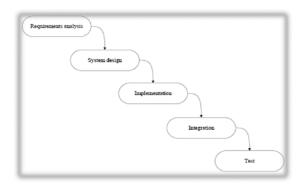


Figure 1. Waterfall Method

IV. RESULT AND DISCUSSION

The first step in making Android Information Systems & Applications begins with designing a use case diagram. This is done to have an overview of the difficulties and scope of what is in the information system & application later. Use case diagrams can be seen in Figure 2.

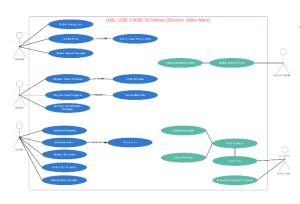


Figure 2. Use Case Diagram

In the use case diagram above, we can see that there are 4 roles for stores and 1 role for potential buyers. Each role has different features and has different permissions. This is done so that there is a clear and structured division of authority. The blue color describes the activities carried out in the Information System, while the green color the activities carried out on the android application.

ERD (Entity Relationship Diagram) is an advanced stage in the design process. ERD has the aim of describing the relationship between data entities. Entities are represented

as data tables in the database. ERD Diagram can be seen in Figure 3.

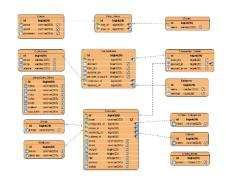


Figure 3. ERD Diagram

The stage after designing the use case diagram & ERD (Entity Relationship Diagram) is continued with the making of a business process swim lane diagram. With the business process swim lane, it can provide a simple description of the workflow of information systems & android applications [14]. Swim lane diagram can be seen in Figure 4.

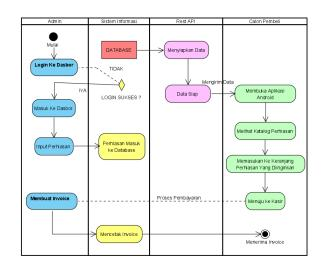


Figure 4. BP Swim Lane Diagram

Figure 5 shown below, is the login page. User can access their dashboard from this page. After user enter the correct credential, it automatically redirects to the appropriate page for the user role. If user enter the wrong credential for login in it will redirect back to login page.

Sign in to start you	r session
sitomas@admin.app	
•••••	-
Remember Me	Sign In

Figure 5. Login Page

Dashboard page is the main menu for user, from there user can view a glimpse what happen in the entire system, from gold price to sales list. Dashboard can be seen on figure 6 bellow.

	Dashboard			Home / Disch
🙆 Dishbood	10 Pertition Tegipt Islam IN	Rp 958.782/gr	Rp 1.054.660/gr	Rp 14.779
			-	
🙀 Projusion	Build YW-CURRENCICOM		USD/IDBUSD 1W Clove BDC = 9 124 WE WE NOW	TRACING CONTRACT OF A CONTRACT OF A CONTRACT
		188.00		A 00003
		A 188.00		San Marine Based
		1 100.0	mm	ANV mark
	mm	1281.00	amball	white added to
🖽 Companies	2917 2918	200 202 Ag O	17 208 200	303 4g O
		Quet by Today/Inv	INUEL CH	n by Tackofelov
Customer	Transaksi Terbaru			
E Datance	Tgl. Transital	Kode Transakal	Customer	Total Transakal
	2020-09-30 14:01 59	P312009324537	Datomer 3	¥pa2,441,443
Experient Effectivent Later	2020-09-23 1458-57	1912009113354	Dationer 1	Pp127,304,542
	2020/2020 12:12:10	FLUENDAM	Centerner 1	Pp25, 212, 520

Figure 6. Dashboard Page

With correct roles user can access the gold price setting page. This page contain configuration for mark up gold price. The price used to determine the jewelry price.

SiToMas	Starth	
New	Setting Toko	Setting / Markup/Email
Cashboard		
🚑 Setting Harga Errasi		
Perjadan k Perdenian 19 Perjadan	Markup Emas	_
Duta Utama Pethiasan	10 %	5.A.
E Perhistentically		
E Markota		
Cablest		
Categories		
Haster Data		
El Castomer		
Educe (
Laporan		
Perhasan Laku		
Elaposan Penjaalan		

Figure 7. Dashboard Page

The Sales page has 2 pages, a sales list page & an invoice creation page. When the user first goes to the sales page. The first thing to display is the sales list page, it contains the list of sales has been made. The invoice creation page can be accessed by the user that has a cashier role.

User can view or print the invoice by clicking on the view icon. Next to the view icon is hide invoice, only user with appropriate role that can hide some invoice.

ToMas至	Beauty				
	List Transaksi				Pergustan / Inter
E Inshiseent					
🚣 Setting Hargs Drose	Tandado Dola				
R respector	Tgl. Transaksi	Kode Transaksi	Customer	Total Transaksi	Action
	2320-49-30 1433159	P01200904637	Castomer 8	Rp22,001,363	•
	2020-09-29 14:58:57	P3L2009252564	Castorier 3	Rp137,384,542	
B Materia	2120-09-28 15:11:06	#11,2009;199968	Castomer 1	Rp25,210,121	
E Cablese	2020-09-23 14:02:25	F3L20090191012	Casternet 1	Rp1,114,927	00
Categories	2020-49-20 13:51:38	P05,2009197075	Castomer #	Rp12,544	80
etter Data	2020-09-21 13:00/44	F31.2009152142	Castorner 3	Ap60.200	00
E felarer	2020-09-19 14:05:38	F31,2009199457	Castomer 1	\$2507,892	
	2025-05-1513:05:54	R112009298126	Castorner 3	Rp3,255,744	00
Prohiston Like	2020-09-10.21(20:50	#11.2005197030	Castomer 1	\$pail.607	
Laparan Perinalan	2020-89-09-16(15:34	F11.2009349824	Contravar 2	Ry025,799	00



SiToMas 	Search							
Neru	Buat Transaksi Baru							
Dashboard	Kode Transaksi	Tel. Trat	neshol		Customer		Balance	
💑 Setting Harga Emas	PJL2010211754	2020-1				¥	Kas Besar	
Penjualan & Perebulian								
🟋 Penjualan								
	Produk				Harga			+
Bata Utama Perhiasan	Anting - Anting Medium 700			*			Rp5.815.557	
Mahkota	Anarg. Mang. Mang. Manan Inv						uhirerroov.	
Cabinet					SubTotal			
Categories							Rp5.815.557	
EE Categories			Diskon (%)		Nominal Discount			
Master Data								
E Customer					Total			
Balance							Rp5.815.557	
Laporan				5.4	mit			
Buthlaras i sku								

Figure 9. Invoice Creation Page

Figure 10 shown below, is the output of the invoice creation page. The invoice contain information such as : customer details, product name, price, discount, and total that need to pay.

INVOICE	Toko Emas N		
#TRX2009199968		Jl. Manggis Dalam No. 0862412 halo@majumundur.i	
Bill to : Natalia Budiarjo P 0247624113		Invoice Tota Rp25,202,32(
JI. Semarang Indah B3			
Produk		Harga	
-		Harga Rp28,002,57	
Produk	Sub Total		
Produk	Sub Total Diskon	Rp28,002,57	

Figure 10. Invoice Creation Page

User can view the jewelry available at the shop via the jewelry page. This page will list

the jewelry and their details. To add data/jewelry input, you can press the "add data" button. The jewelry page has sub-menus such as crown, cabinet, categories. The snippet of the jewelry page code along with the submenu can be seen in the figure 11 shown below.

SiToMas	Starch							
	Perhiasan	Jadi						Home / Perhla
🙆 Dashboard	Nambah Data							
	Gambar	Kode	Emas	Cabinet	Name	Weight	Harga LIVE	Action
henjaalan & Pembelian 🏋 Penjaalan	02	BARD-8T-31	24 karat	A2 Front Cabinet	Cincin Anak Perhiasan	3 gr	Rp. 4.314.517,64	•
ata Utarna Perhiasan 🗄 Perhiasan Ready 🖽 Mahkuta	9	CC-24-NINK	22 karat	A2 Front Cabinet	Cincin 22 Karat Small 5	5 gr	Rp. 7.190.862,73	0
E Cabinet	Ŷ	AKS-22-BG-30	22 karat	A2 Front Cabinet	Gold Medalion 10	10 gr	Rp. 14.381.725,46	@ I
Naster Data	0	AKS-24-BB-6	22 karat	A2 Front Cabinet	Gelang rantai plat padi Xuping	6 gr	Rp. 8.629.035,28	۵

Figure 11. Jewelry Page

The android application created using the react-native programming language. The main role of this application is to retrieve data that has been prepared by the Information System and present it into an application.

The home page is the first display when the user opens the application. There are 2 main components on the home page. The first component is to display the gold price that has been set by the shop. The second component is a grid-view view of the 4 newest products with a 2 x 2 format. The home page can be seen in Figure 12 shown bellow.



Figure 12. Android Home Screen

The product page displays all available jewelry, in a grid-view format. To see the details of the jewelry, users can simply touch the picture of the jewelry they want to see.

After the user presses the desired jewelry image, a jewelry detail page pop-up will appear. This page brings out the details of the jewelry such as a clearer image, the name of the jewelry, and the weight of the jewelry.

7:56 🔛		ବ୍ତି 🕼 51% 🖬
÷	Detail	
1	R	
Anting2	Emas 21 Karat M	vini
Kode : ANT-21-DF	GC	
dengan de	anting bayi cantik terbua ssain minimalis dapat k buah hati kesayangar	menjadi hadiah
Weight : 2 gram		
Harga : Rp2.899.65	59	
当 ADD T	DCART	
	⊕	Ψ.
Home	Products	Cart

Figure 13. Product Page

After the user finds the matching jewelry, the user can press the "add to cart" button to enter the jewelry into the digital shopping cart. This page provides a list of items that have entered the digital shopping cart. The shopping cart page can be seen in Figure 14 shown below.



Figure 14. Cart Page

RESPONDEN RESULT

The next step after the android application is ready, researcher distribute questionnaire to 39 respondents. Most respondents have the age group 18-30 years with the largest percentage of 65.6%.

Then followed by the 30-45 age group with a percentage of 18.8%. Respondents with an age group of more than 45 are the lowest with a percentage of 15.6%. Figure 15 below illustrates a diagram of the respondent's age group.

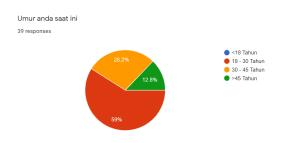


Figure 15. Respondent's Age

Most respondents have male gender with a percentage of 62.5% and females as much as 37.5%. Figure 16 below illustrates the gender diagram of the respondents.

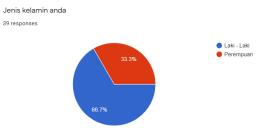


Figure 16. Respondent's Gender

The variable model in this study can be seen in Figure 17 below. The variables PE, EE, and FC are independent variables, while the BI variable is the dependent variable.

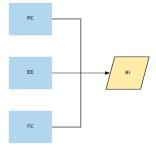


Figure 17. Model Variable

The process of testing the validity of variables is carried out to eliminate variables that do not have strong certainty between variables. As shown below, the variables EE2, FC1, FC2, and PE2 have values below 0.700. Therefore, these variables are removed from the model.

Matrix				
	BI	EE	FC	PE_
BI1	0.763			
BI2	0.790			
BI3	0.916			
EE1		0.780		
EE2		0.576		
EE3		0.788		
FC1			0.659	
FC2			0.294	
FC3			0.887	
FC4			0.840	
PE1				0.752
PE2				0.636

Figure 18. Outer Loadings

A correlation test is done to find out the correlation between variables. The results of the correlation test using the Pearson Correlation method can be seen in Table 4.2. Strong correlations are indicated by two starts

	TPE	TEE	TFC	TBI
TPE	1	.339*	.556**	.312
TEE	.339*	1	.373*	.297
TFC	.556**	.373*	1	.651**
TBI	.312	.297	.651**	1

(**) and weak correlations are indicated in by one star (*).

Table 1. Correlation Table

The results show that the PE variable has a strong correlation to the FC variable and a weak correlation to the EE variable. Variable EE has a weak correlation with PE and FC variables. The FC variable has a strong correlation with the PE and BI variables. And the BI variable has a strong correlation to the FC variable.

INTERVIEW RESULT

Interviews were conducted on 2 sources. The first resource person is a middle-scale jewelry shop with a staff of 15 people, the subject being interviewed is the store manager. And a small second jewelry shop with a staff of 2 people. the interviewed subject is the co-owner.

The response from the first source to the question. Respondents did not experience difficulties in program operation because they were familiar with touch screens. The features I found most useful was the live pricing and sales reports. Respondents responded that there are features that are lacking in the program, it would be better if the program also includes a staffing section such as the distribution of sales commissions. In the future, the first resource person is interested in using the program if all the features have been met.

The second respondent's response to the question. The second respondent did not have difficulty navigating the program, after reversing to portrait mode. The feature that is considered the most useful is the gold price setting, besides being able to see the gold chart and the movement of the US Dollar on one screen and being able to make decisions from the chart. The second respondent did not feel that the program lacked any features. And in the near future, they don't need a program because they think still can use the manual method to judge the gold price or making reports.

IV. CONCLUSION

The conclusions from the results of research on information systems and applications based on jewelry store android are:

- Information systems and android 1. applications are designed using the waterfall method. By using the waterfall method. the development of information systems and android applications has a clear flow. Starting from making use cases, continuing with database design using ERD (Entity Relationship Diagram), and finally making a swim lane flowchart business process.
- 2. The information system was developed using the Laravel 7 PHP framework with the addition of Python to retrieve live gold price data.
- 3. The android application is developed using react-native to retrieve API data provided by the information system.
- 4. The results of the interview show that a medium-sized jewelry shop is interested in using an information system if staffing features such as sales commission sharing are in the system. Meanwhile, small-scale jewelry stores feel that they do not need an information system because everything can still be handled manually.
- 5. The results of the questionnaire show that the topaz application is easy and intuitive to operate so that in the future it has the intention of using topas application in the future. This is indicated by the high correlation between the FC variable and the BI variable.

REFERENCES

- [1] [1] Pal, Amit & Tripathi, Akanksha & Saigal, Anupam. (2020). RFID TECHNOLOGY: AN OVERVIEW. International Journal of Research -GRANTHAALAYAH. 5. 176-182. 10.29121/granthaalayah.v5.i12.2017.4 91.
- [2] Hassan, Mayadah & Ali, Maged & Aktas, Emel. (2012). Radio Frequency Identification (RFID) Technologies for Locating Warehouse Resources: A Conceptual Framework. 1-20.
- [3] Mark Roberti. (2005). The History of RFID Technology: RFID Journal. 1-2.
- [4] Ma, Li & Gu, Lei & Wang, Jin. (2014). Research and Development of Mobile Application for Android Platform. International Journal of Multimedia and Ubiquitous Engineering. 9. 187-198. 10.14257/ijmue.2014.9.4.20.
- [5] Khan, Jehangir & Khusro, Shah & Jabeen, Fouzia. (2014). Digital Signage Systems: Past, Present and Future. 209-216.
- [7] D. Priyanti and S. Iriani, "Sistem Informasi Data Penduduk Pada Desa Bogoharjo Kecamatan Ngadirojo Kabupaten Pacitan," Indonesian Journal on Networking and Security ISSN: 2302-5700 pp. 55–61.
- [8] Bruce Lawson and Remy Sharp,
 "Introducing HTML 5 Second Edition," (2019), Berkeley, CA:NEW RIDERS, 2012. [E-book]
- [9] Bahraen, Edy." Implementasi Web Responsif Menggunakan Framework Yii dan Ekstensi Bootstrap (Studi Kasus Pemesanan Lapangan Pelle Futsal)"
- [10] Muhammad Saed Novendri1, Ade Saputra, "Aplikasi Inventaris Barang Pada mts Nurul Islam Dumai Menggunakan PHP dan Mysql" Lentera Dumai, Volume 10, Nomor 2, Mei 2019 eISSN : 2528 - 1062 pISSN : 2302 - 9137
- [11] G. P. Zaia, R. C. M. Correia, R. E. Garcia and C. Olivete, "MySQLite Sync: Middleware for stored data

synchronization in mobile devices and DBMSs," 2014 XL Latin American Computing Conference (CLEI), Montevideo, 2014, pp. 1-7, doi: 10.1109/CLEI.2014.6965182.

- [12] Mustari, Dewi. "Model Pemilihan Server Side Scripting Untuk Sistem Informasi Sekolah: Studi Komparasi Asp, Jsp, Php, Python, Dan Ruby." Jurnal Sistem Informasi, vol. 11, no. 1, 2015.
- [13] Ginanjar Wiro Sasmito, "Penerapan Metode Waterfall Pada Desain Sistem Informasi Geografis Industri Kabupaten Tegal," Jurnal Informatika:Jurnal Pengembangan IT (JPIT), Vol. 2, No. 1, Januari 2017
- [14] Febrianawati Yusup, "Uji Validitas Dan Reliabilitas Instrumen Penelitian Kuantitatif," Jurnal Tarbiyah: Jurnal Ilmiah Kependidikan, Vol. 7 No. 1. Januari – Juni 2018 (17-23)
- [15] Suendri, "Implementasi Diagram UML (Unified Modelling Language) Pada Perancangan Sistem Informasi Remunerasi Dosen Dengan Database Oracle (Studi Kasus: UIN Sumatera Utara Medan)," J. Ilmu Komput. dan Inform., vol. 3, no. 1, pp. 1–9, 2018.